We've written this fund factsheet assuming you have some experience of investing. This means that although we have tried to write as much as possible in plain language, we may have used certain words or phrases that might not be familiar to you, particularly if you are new to investing. Its purpose is to help you understand how the fund is invested and performing. You should not use it on its own for making investment decisions. It is not an offer to buy or sell any investments or shares. If there's something you don't understand, please contact your adviser. If you don't have an adviser, please call us, we can help you find one near you.

ZURICH[®]

Zurich 7IM Balanced Accumulation AP

November 2019

Zurich fund information

(as at 31/10/2019)

Launch date	23/07/2010			
Buy price / sell	rice 766.60p / 728.30p			
Fund size (£m)	2.1 (as at 31/10/2019)			
ABI Sector	Vixed Investment 20-60% Shares			
Fund Charges* 1.709				
SEDOL	B5VJ691			
SEDOL codes © London Stock Exchange, reproduced under license				
Mex ID	ADAABA			
ISIN code	GB00B5VJ6913			
Crown rating				

The Zurich fund invests in 7IM Balanced Information for 7IM Balanced

(as at 31/10/2019)

Launch date	12/12/2003
Fund size (£m)	609.5 (as at 31/10/2019)
SEDOL	3395907
SEDOL codes © London Stock Exch	ange, reproduced under license
Fund management	7IM Investment Funds
company	
Fund manager	7IM - Investment Team
Fund manager's Square	Mile Rating -
Crown rating	

Top holdings

(as at 30/09/2019)**	
S&P500 EMINI FUT DEC 19	9.70%
TWENTYFOUR AM DYNAMIC BOND	6.00%
MAJEDIE UK FOCUS	5.00%
THREADNEEDLE UK EXTENDED ALPHA	3.30%
POLAR CAPITAL UK VALUE	3.20%
OPPORTUNITIES	
LEGG MASON WESTERN ASSET OPPS	3.00%
ML CAPITAL ANGEL OAK MULTI STRAT	2.90%
INC	
BARINGS EM DEBT BLENDED TOTAL	2.80%
RETURN	
NN (L) MULTI ASSET FACTOR OPPS	2.60%
XAV HEALTH CARE SEP 20	2.50%

Fund objective

This fund aims to provide a balance of income and capital growth, however there may be some risk to capital. The fund invests mainly in a range of collective investment vehicles and securities managed by selected fund managers. The fund will comprise a mixture of income generating assets and assets with scope for capital growth in real terms. The fund may use different asset classes, with investment mainly in equities and fixed-interest with no longterm bias to either class. The fund may also invest in money market instruments, deposits and warrants.

Fund availability

This fund is closing on 18 November 2019

Fund features

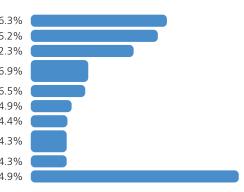
This fund invests in assets which have the potential to produce good longer term returns above inflation. The returns will have less fluctuation than investing fully in equities and over some periods of time the value of your investment can fall.

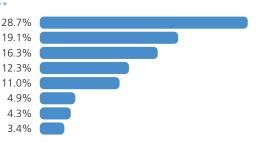
Asset split 1 (as at 30/09/2019)**

UK Equities	16
Global Corporate Fixed Inter-	est 15
US Equities	12
Global Emerging Market Fixe Interest	ed 6
Hedge	6
European Equities	4
Global Corporate Fixed Inter-	est 4
Global Government Fixed Interest	4
Money Market	4
Others	24

Asset split 2 (as at 30/09/2019)**

International Not Specified UK USA Global Emerging Markets Europe Money Market Japan





* This figure includes the charges and expenses that are deducted from the fund and are reflected in the unit price. Other charges which reduce the number of units you hold may apply. For further information please refer to your product Terms and Conditions. ** Zurich sources its funds data from Financial Express. The date shown reflects the last available regional, sector and asset breakdown data provided by the fund's administrator to Financial Express. The timeliness of this data is affected by the speed and regularity of their publication by the fund administrator.

Zurich 7IM Balanced Accumulation AP November 2019

Things you need to know

We've based this information on our current understanding of law and practice. We make every effort to ensure that this information is helpful, accurate and correct but it may change or may not apply to your personal circumstances. Before taking any action you should always check with an appropriate adviser, as we cannot accept responsibility for any action taken on the basis of this information alone.

All funds carry some risk and you should consider these risks before making an investment decision. The value of investments and any income from them is not guaranteed and can fall as well as rise and will be reduced in real terms by the effects of inflation. The main factors which may increase the risk of this fund include:

- the amount held in overseas assets,
- any concentration in specific areas or sectors,

- the amount invested in property or property shares,

- the extent to which the fund invests in fixed interest assets.

Other charges which reduce the number of units you hold may apply. For further information please refer to your product Terms and Conditions.

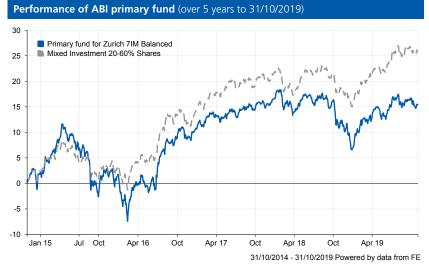
For a more detailed explanation and other useful information about investments, please refer to our guide -"Making investments clearer - a guide for you", which can be found at www.zurich.co.uk.

Cumulative fund performance (as at 31/10/2019)					
	6 mths	1 year	3 years	5 years	10 years
% growth	0.68%	4.19%	5.52%	17.98%	-
Discrete fund pe	erformance (as at	t 30/09/2019)			
	30/09/2014 - 30/09/2015	30/09/2015 - 30/09/2016	30/09/2016 - 30/09/2017	30/09/2017 - 30/09/2018	30/09/2018 - 30/09/2019
% growth	-1.84%	12.32%	5.61%	1.94%	1.01%

Annualised fund performance (as at 31/10/2019)		3 year statistical fund data (as at 31/10/2019)		
3 year	1.81%	Monthly volatility	1.58%	
5 year	3.36%	Best 3 month return	5.59%	
10 year	-	Worst 3 month return	-7.79%	

Discrete performance of ABI primary fund* (as at 31/10/2019)				
		31/10/2016 - 31/10/2017	31/10/2017 - 31/10/2018	31/10/2018 - 31/10/2019
2.15%	8.55%	4.31%	-3.77%	3.60%
3.38%	10.08%	6.09%	-2.01%	6.47%
3	3	4	4	4
250/343	229/364	326/378	334/387	343/393
	31/10/2014 - 31/10/2015 2.15% 3.38% 3	31/10/2014 31/10/2015 31/10/2015 31/10/2016 2.15% 8.55% 3.38% 10.08% 3 3	31/10/2014 - 31/10/201531/10/2015 - 31/10/201631/10/2016 - 31/10/20172.15%8.55%4.31%3.38%10.08%6.09%334	31/10/2014 - 31/10/2015 - 31/10/2016 - 31/10/2016 - 31/10/2017 - 31/10/2017 - 31/10/2018 -31/10/2017 - 31/10/2018 - 31/10/2018 - 3.31/10/2018 - 3.38%

* This data shows the performance of the primary unit series for the fund. The primary unit series is the series of the fund that applies to most customers.



Source: Financial Express as at 31/10/2019. You shouldn't use past performance as a suggestion of future performance. It shouldn't be the main or sole reason for making an investment decision. The value of investments and any income from them can fall as well as rise and will be reduced in real terms by the effects of inflation. You may not get back the amount you invested. HM Revenue and Customs (HMRC) practice and law are complex. Tax concessions are not guaranteed, their value will depend on individual circumstances and may change in the future.

Fund performance data is based on a selling price basis and doesn't take into account fees and expenses which are specific to individual plans. Details are available on request.

Zurich Assurance Ltd. Registered in England and Wales under company number 02456671. Registered office: The Grange, Bishops Cleeve, Cheltenham, GL52 8XX.

Z ZURICH[°]

0370 241 6950

www.zurich.co.uk/life

We may record or monitor calls to improve our service.